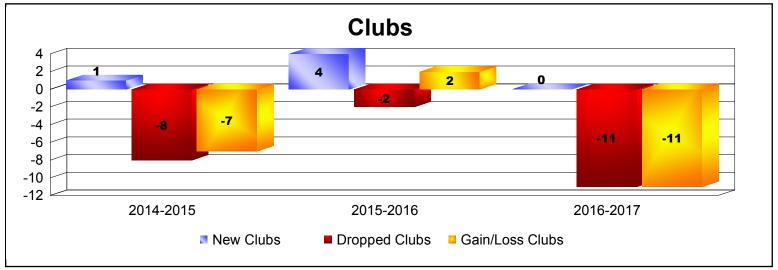
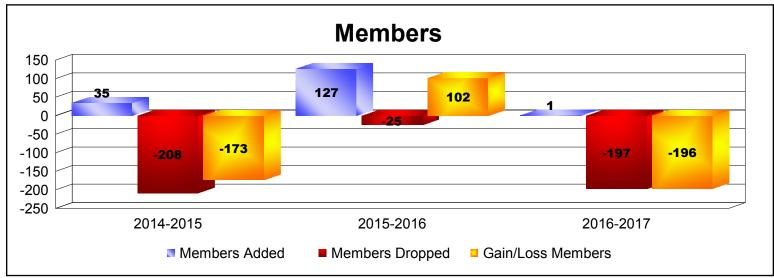

**Disbanded Districts**As of June 2017 Cumulative

Year	New Clubs	Dropped Clubs	Gain/ Loss Clubs	New Members	Charter Members	Reinstate Members	Transfer Members	Total Member Added	Total Members Dropped	Gain/ Loss Members
2014-2015	1	-8	-7	11	24	0	0	35	-208	-173
2015-2016	4	-2	2	19	92	16	0	127	-25	102
2016-2017	0	-11	-11	0	1	0	0	1	-197	-196
Average	2	-7	-5	10	39	5	0	54	-143	-89









MBR0065 Page 1 of 1 10/3/2019 3:08:58PM